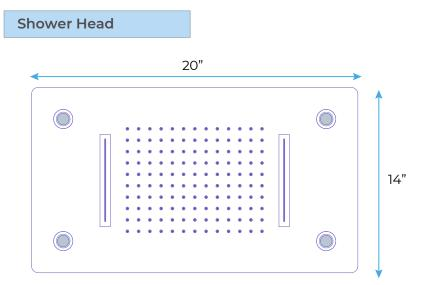
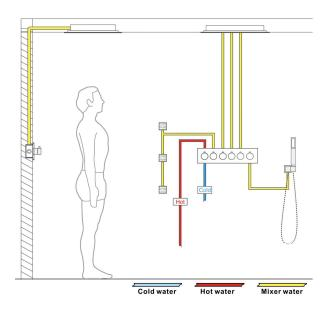
Fontana Showers[®] Product code: FS145012BN


20*14" LED BRUSHED NICKEL RECESSED CEILING MOUNT RAINFALL WATERFALL SHOWER SYSTEM WITH HANDHELD SHOWER AND 6 BODY JETS SPECIFICATIONS





Shower Head Functions: Rainfall, Bubble, Mist Shower Panel /Hose Material: 304 Stainless Steel Showerheads Install: Embedded Ceiling Mounted Concealed Mixer Install: Wall-Mounted Shower Accessories Material: Brass LED Light: Need to Connect Power Shower Hose Length: 1.5M Power: 100V~240V Alternating Current (AC) LED Colors: 7 Colors Water Flow: 16L/min~28L/min Music: Need Bluetooth





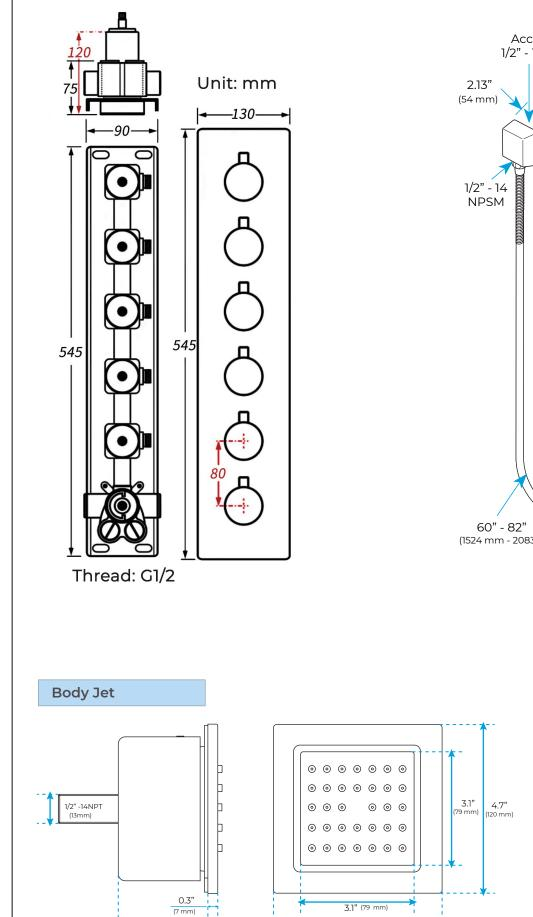
All dimensions and specifications are nominal and may vary. Use actual products for accuracy in critical situations.



Fontana Showers®



Hand Shower



Accepts 1/2" - 14 NPT 1.5" 1.5" 1.5" 2.13" 1.5" 2.13" 1.5" 2.13" 1.5" (635 mm) 25.7" (650 mm) (650 mm) 60" - 82" (524 mm - 2083 mm)

Flow Rate: 2.0 GPM / 7.6 LPM

FEATURES Material: Brass Base Plate Height: 5-1/8" Base Plate Width: 5-1/8" Jet Surface Area: 3-1/8" Surface Depth: 1/4" Adjustment Angle: 5° Male NPT Connection: 1/2" Maximum Flow Rate: 2.5 GPM (9.5L/min) max @ 80 psi

2.7" (70 mm)

5.]" (130 mm)